

DATA SHEET Scrub Sinks

Model: SK60.10 - Single / SK60.20 - Double / SK60.30 - Triple





- Made of AISI 304 stainless steel designed to be used by the surgery team for hand and nail cleaning before entering the sterile zone
- Photocell display screen that shows the temperature and duration of water alternately from each faucet
- Specially designed with round concave corners, easy to clean and antibacterial material considering the areas of use & user's requests and to be compatible with international hygienic norms
- · Photocell and knee controlled water flow and knee controlled soap flow at each station
- Thermostatic mixing valve for cold and hot water

PACKAGE DIMENSIONS

	800x920x1440 cm (single) - 68 kg	
Dimensions	800x1720x1440 cm (double) - 120 kg	
	800x2300x1440 cm (triple) -160 kg	

MATERIAL SPECIFICATIONS

Body Material	t:1mm stainless plate	
Sink Material	t:1,2mm stainless plate	
Knee Contact Part	Polyurethane	

ELECTRICAL FEATURES

Input Voltage	24 V / 50-60 Hz		
Electrical Protection Class	Class I		



DATA SHEETScrub Sinks

Model: SK60.10 - Single / SK60.20 - Double / SK60.30 - Triple

INFRASTRUCTURE REQUIREMENTS

Hot water installation

Cold water installation

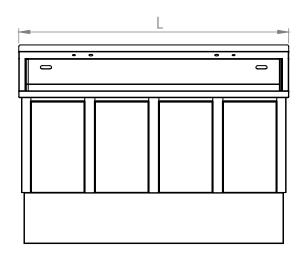
Grounded electrical socket

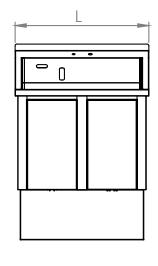
Water drainage

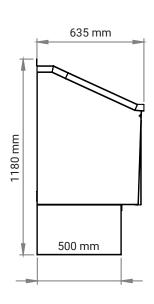
Model	L (mm)	W (mm)	H (mm)	Explanation
SK60.10	800	635	1180	Single, Water Photocell
SK60.20	1600	635	1180	Double, Water Photocell
SK60.30	2200	635	1180	Triple, Water Photocell
SK61.10	800	635	1180	Single, Water-Soap Photocell
SK61.20	1600	635	1180	Double, Water-Soap Photocell
SK61.30	2200	635	1180	Triple, Water-Soap Photocell



TECHNICAL DRAWING







REV.01/10.24